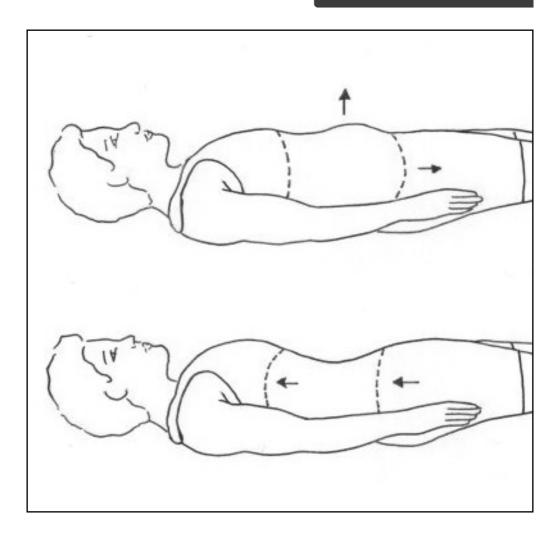


Pelvic Floor Awareness for Psychosexual Therapy

Information for men

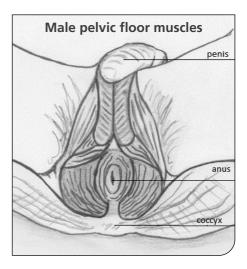


Yes men have pelvic floor muscles too!

The pelvic floor muscles support the bottom of the pelvis and the organs inside the pelvis (lower bowel, bladder and prostate). They form a sling from the pubic bone at the front, to the tailbone (coccyx) at the back, surrounding the exits from the bladder and bowel.

When the pelvic floor muscles contract, they squeeze shut the exits of the bladder and bowel. When they relax they allow flow of urine out of the bladder or passage of poo from the lower bowel. Exercising these muscles can help maintain continence and help complete emptying of the bladder and bowel.

Exercising the pelvic floor muscles improves blood flow to the genital area, which aids healing after injury or surgery and helps with arousal. Some of the muscles attach to the base of the penis and can move it; if you can waggle your penis up and down when erect, you are using your pelvic floor muscles to do this. Varying the tension of your pelvic floor muscles can help control ejaculation.



Exercises to strengthen the pelvic floor and improve control and flexibility

Imagery to help you learn to use your pelvic floor

The pelvic floor muscles have three layers. The first two layers are grouped together; these external layers are responsible for closing and opening the exit of the bladder and bowel. When using these external layers, it is helpful to imagine the doors of a lift opening and closing.

The third deep muscle layer is responsible for raising and lowering the pelvic floor; imagine the lift moving up and down the lift shaft. The top floor of the lift is behind your belly button. The ground floor is resting on the chair seat if you are sitting down.

How to exercise your pelvic floor muscles

Doing a small number of exercises frequently is best to train your muscles and improve control. Two or three times every day is ideal. Start with 3 or 4 repetitions each time, building up to 10 repetitions, 3 times per day.

The intensity of exercise **does not need** to be maximum effort contraction (squeezing as hard as you can). Research shows that muscles gain strength and endurance when worked at 60 to 80% of maximum effort. Don't work **too** hard but make the muscles do more than they are used to.

Muscles have endurance (like a marathon) and quick (like a sprint) contraction ability. Doing both quick pulsing contractions and longer holds will train all the muscle fibre types and improve control and flexibility.

To start with, try these exercises lying down, so that you are not working against gravity. With practice you can then try them sitting and then standing.

Slow, endurance exercise

Work up to 10 repetitions.

Close the lift doors by squeezing as if you want to stop the flow of urine and hold onto your bowels, then squeeze the deep pelvic floor muscles to send the lift up towards the top floor. See if you can hold the lift up for 2 seconds before lowering it down to the ground floor, then opening the doors. Leave the muscles relaxed on the ground floor for at least 2 seconds.

With practice, build up slowly to 10 seconds on the top floor then 10 seconds relaxed; build up to doing this 10 times. At first it may be hard to hold the contraction and/or hard to hold the relaxation. Build up slowly in time and frequency, aiming to exercise 3 times daily. Little and often is best.

Quick, sprint exercise

Work up to 10 repetitions.

Rapidly tense all muscle layers for 1 second, then release for at least 2 seconds. Imagine nodding your penis up and down. If you need to take longer than 2 seconds to fully relax and lower the pelvic floor between quick pulsing contractions then do so.

Hints to see if you are doing these exercises correctly

Stand in front of a mirror naked and look at yourself whilst doing the exercises. You will see some movement at the base of your penis and movement of your scrotum.

Place a finger on your perineum (the skin between your scrotum and anus), or gently inside your anus, and feel the movement as you contract and relax your muscles.

When you contract your pelvic floor you may feel slight deep tension in your lower tummy, just above the front bone of your pelvis. This is the transversus abdominus muscle, which automatically contracts with your pelvic floor. **But**, if you are using muscles that move your chest, tummy wall, pelvis, buttocks or legs, then you are using the wrong muscles; no one else should be able to see that you are doing pelvic floor exercises.

Exercises to relax the pelvic floor

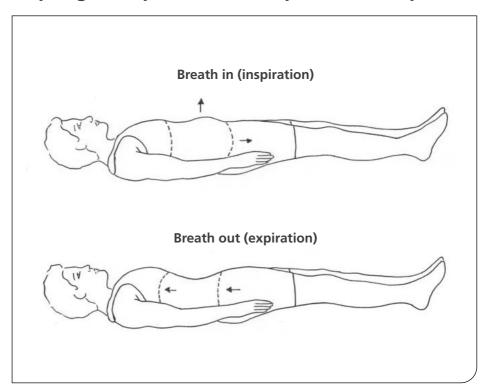
This breathing based exercise will help you to relax your pelvic floor. Full relaxation of the pelvic floor allows blood to flow into your genitals, and is involved in control of ejaculation.

There is a natural reflex relaxation of your pelvic floor in response to breathing with your diaphragm; you can take advantage of this.

The Theory

The diaphragm is a dome shaped muscle located at the base of your ribs; separating your chest from your abdomen. To breathe in, your diaphragm flattens, moving downwards into your tummy. This makes your tummy rise/bulge out and your pelvic floor automatically relaxes in response.

Diaphragm and pelvic floor in inspiration and expiration



The basic exercise

Lie comfortably on your back with your legs in a relaxed position (bent or straight) and your hands resting on your tummy. Slowly take a big breath in with your diaphragm; allow your tummy to bulge up and out as you **breathe in**. Try not to breathe in using your chest muscles and shoulders, keep them still. Allow your pelvic floor to move outward and downwards towards your feet with each **breath in**.

As you practice this breathing, imagine your pelvic floor muscles descending and your sitting bones widening or flaring to make more space for the muscles. This relaxes the pelvic floor.

Repeat deep slow breaths in then out, 10 times, twice to three times per day.

Helpful hints

- Place your tongue at the top of your mouth with your teeth slightly apart. This allows your jaw to relax and allows you to take a relaxed breath.
- Breathe in (inhale) through your nose, letting your nostrils flare.
- Allow your ribs to expand to the sides and back, while your tummy rises as you breathe in.
- Pause for a few seconds at the end of the **in breath**.
- Breathe out (exhale) slowly through your mouth, slightly puckering your lips. This lip position creates slight resistance and allows the air to flow out gradually.
- Spend more time on **breathing out**: count to 4 as you inhale, pause, then count to 8 as you exhale.
- Try the breathing with different leg positioning; you may want to put a pillow under your knees.

Extending the exercise

There are situations in which using the exercise above may be particularly helpful in relaxing your pelvic floor.

If you have trouble fully emptying your bladder or bowel, then doing this exercise whilst on the toilet can relax the pelvic floor muscles and help with complete emptying. Raising your feet with two small boxes, so that you are in a squatting position whilst sitting on the toilet, can also help.

If you are doing exercises to improve erections, or exercises to help control ejaculation, then being able to both contract and relax your pelvic floor is beneficial.

- Try squeezing your pelvic floor during arousal. Does this help your erection? Does it speed you on towards climax or slow things down?
- Try fully relaxing your pelvic floor during arousal. Does this help your erection? Does relaxation speed you on towards climax or slow things down?
- Does rhythmically tightening then relaxing your pelvic floor repeatedly help your erection? Does it affect climax?

Finally

Pay attention to your body whilst doing these exercises. Try not to become distracted by other thoughts. These exercises are to help with sex, so try thinking about your body and intimacy with your partner.

Further information

If you would like an interpreter, please speak to the department where you are being seen.

Please also tell them if you would like this information in another format, such as:

- Easy Read
- large print
- braille
- audio
- electronic
- another language.

We have tried to make the information in this leaflet meet your needs. If it does not meet your individual needs or situation, please speak to your healthcare team. They are happy to help.

Author: Psychosexual Team, Oxfordshire Sexual Health Service

December 2023 Review: December 2026

Oxford University Hospitals NHS Foundation Trust

www.ouh.nhs.uk/information



Making a difference across our hospitals

charity@ouh.nhs.uk | 01865 743 444 | hospitalcharity.co.uk

OXFORD HOSPITALS CHARITY (REGISTERED CHARITY NUMBER 1175809)

Oxford Hospitals Charity

Leaflet reference number: OMI 100042