

Cover Sheet

Public Trust Board Meeting: Wednesday 18 January 2023

TB2023.16

Title:Learning from deaths report – Quarter Q2 2022/23

Status:	For Information
History:	This is a quarterly paper to the Trust Board

Board Lead:	Interim Chief Medical Officer
Author:	Jonathan Carruthers - Clinical Outcomes Manager, Helen Cobb
	– Head of Clinical Governance, Dr Rustam Rea – Interim
	Deputy Chief Medical Officer
Confidential:	No
Key Purpose:	Assurance

Executive Summary

- This paper summarises the key learning identified in the mortality reviews completed for Quarter 2 of 2022/23 and performance for the latest available Dr Foster Intelligence data and provides assurance that any highlighted concerns are investigated thoroughly, and appropriate action is taken.
- 2. Investigating mortality, and reporting data, enable identification of further ways to improve patient outcomes and safety.
- During Quarter 2 of 2022/23 there were 682 inpatient deaths reported at OUH. Compliance with mortality reviews as per the agreed policy is presented in Table 1. There were 671 (98%) cases reviewed within 8 weeks. Of these reviews, there were 12 (2%) structured mortality reviews.
- 4. No death occurring during Quarter 2 was deemed to be 'avoidable'.
- 5. A detailed analysis of completed structured reviews during the quarter is included in this report.
- The SHMI for the data period July 2021 to June 2022 is 0.95. This is banded 'as expected' based on NHS Digital's 95% control limits, adjusted for over-dispersion (0.89 – 1.12).
- 7. The Trust's HSMR is 98.3 for June 2021 to May 2022. The value is rated 'as expected' (95% CL 94.1 102.6).

Recommendations

The Public Trust Board is asked to receive this paper for information.

Contents

Cover Sheet Executive Summary	
Learning from deaths report – Quarter Q2 2022/23	
 Purpose Background and Policy 	
 Background and Policy Mortality reviews during Quarter 2 of 2022/23 	
4. The Medical Examiner system5. Child death overview process	
6. Learning and actions from mortality reviews during Quarter 2 of 2022/237. Patient safety incidents with an impact of death and subsequent SIRI	8
investigations declared during Quarter 2	9
8. Summary Hospital-level Mortality Indicator (SHMI) and Hospital Standardised Mortality Ratio (HSMR)	9
 Analysis of mortality during Quarter 2: Crude Mortality 	11
11. Corporate Risk Register and related Mortality risks	
 Mortality Review Governance	
Appendix 1 - Key differences between the SHMI and HSMR	

Learning from deaths report – Quarter Q2 2022/23

1. Purpose

- 1.1. This paper summarises the key learning identified in the mortality reviews completed for Quarter 2 of 2022/23.
- 1.2. This report provides a quarterly overview of Trust-level mortality data for the period of Quarter 2: July 2022 to September 2022, and performance for the latest available Dr Foster Intelligence data, providing assurance that any highlighted concerns are investigated thoroughly, and appropriate action is taken.

2. Background and Policy

- 2.1. OUH is committed to accurately monitoring and understanding its mortality outcomes. Reviewing patient outcomes, such as mortality, is important to help provide assurance and evidence that the quality of care is of a high standard and to ensure any identified issues are effectively addressed to improve patient care. Reviewing mortality helps fulfil two of the five domains set out in the NHS Outcomes Framework:
 - 2.1.1. Preventing people from dying prematurely.
 - 2.1.2. Treating and caring for people in a safe environment and protecting them from avoidable harm.
- 2.2. OUH uses mortality indicators such as the Hospital Standardised Mortality Ratio (HSMR) and Summary Hospital Level Mortality Indicator (SHMI) to compare mortality data nationally. This helps the Trust to identify areas for potential improvement. Although these are not a measure of poor care in hospitals, they do provide a 'warning' of potential problems and help identify areas for investigation.
- 2.3. The Trust Mortality Review policy requires that all inpatient deaths be reviewed within 8 weeks of the death occurring. All deaths have a Level 1 review.
- 2.4. The aim is for all Level 1 mortality reviews to be completed by a Consultant independent of the case however with the current capacity constraints this is not possible in all cases. To mitigate this 25% of Level 1 reviews are selected at random for a Level 2 review and all (100%) of deaths undergo scrutiny from the Medical Examiner's office.

- 2.5. If there are any concerns identified, a comprehensive Level 2 review is completed involving one or more consultants not directly involved in the patient's care. A structured review, completed by a trained reviewer who was not directly involved in the patient's care, is required if the case complies with one of the mandated criteria.
- 2.6. Each Division maintains a log of actions from mortality reviews and monitors progress by their clinical units. The clinical units are responsible for disseminating learning and implementing the actions identified.
- 2.7. Mortality related actions are reported quarterly to MRG and also included in Divisional quality reports presented to the Clinical Governance Committee.
- 2.8. The Divisions provide updates on actions in the monthly quality reports to the Clinical Governance Committee (CGC). The Divisions also provide updates to the Mortality Review Group (MRG) on the previous quarter's actions as part of the next quarter's mortality report. The Mortality Review Group reports to the Clinical Improvement Committee.

3. Mortality reviews during Quarter 2 of 2022/23

Table 1: Number of mortality reviews completed during Quarter 2 of 2022/23:

Total deaths	Total reviews (L1, L2 or SJR)	Deaths not reviewed within 8 weeks
682	671	11

- 3.1 During Quarter 2 of 2022/23 there were 682 inpatient deaths reported at OUH. Compliance with mortality reviews as per the agreed policy is presented in Table 1. There were 671 (98%) cases reviewed within 8 weeks. Of these reviews, there were 12 (2%) structured mortality reviews. The remaining 11 trust wide reviews have been escalated to the divisions with compliance reported monthly to the mortality review group. Enhanced support and guidance regarding death documentation has been provided to Neurosciences department. Trust wide safety messages regarding death documentation are also planned by the Medical Examiner's office. This will improve the compliance with completion of electronic level 1 reviews.
- 3.2 Trust wide, there were 12 structured reviews completed during Quarter 2 of 2022/23. The reasons for completing the structured review include individuals with a learning disability, concerns raised by staff of families and concerns raised during the Medical Examiner scrutiny. Learning and recommendations from the completed structured reviews are included in this report.

3.3 During Quarter 2 of 2022/23, there were no patient deaths at the OUH judged more likely than not to have been due to problems in the care provided.

4. The Medical Examiner system

- 4.1. The purpose of the Medical Examiner (ME) system is to provide greater safeguards for the public by ensuring proper scrutiny of all non-Coronial deaths, ensure appropriate direction of deaths to a Coroner, provide a better service for the bereaved, provide an opportunity for them to raise any concerns to a doctor not involved in the care of the deceased, improve the quality of death certification, and improve the quality of mortality data.
- 4.2. The MEs have been scrutinising deaths within the Acute Trust since June 2020. In quarter two (2022-23) 100% of deaths have been reviewed by the ME office with over 90% of acute trust deaths receiving a review by a Medical Examiner. This additional scrutiny has revealed the high quality of clinical notes on EPR. Feedback from the bereaved during telephone discussions reflect a generally high degree of satisfaction for the care provided in the Trust. Any concerns or compliments raised by MEs or the bereaved are fed back through the central Learning from Deaths email and then shared appropriately with clinical teams. Many of these incidents had already been recognised and referred to the Trust's Patient Safety processes or to PALS.
- 4.3. Medical Examiners and Medical Examiner Officers are working closely with the Regional ME, the National ME and the Coroner's Office to extend the service to scrutinise deaths within the local hospices and in the community setting during 2022-23. These will be reported to the national ME office every quarter.
- 4.4. The Medical Examiners (MEs) have monthly meetings to review progress and discuss cases. The feedback received by the MEs from bereaved families as to how they are informed of the deaths of their relatives has led to discussion and review of processes clinically. Examples include escalation of reviews to trust level structured review/SIRIs and changes to death documentation processes.
- 4.5. The feedback received by the MEs has been shared promptly with the ward teams. This has raised the profile of the ME system within the Trust and clinical teams are recognising and appreciating the ME role as an independent part of the existing Bereavement system.

- 4.6. The opportunity for families to discuss the care their relative received with an ME has been positively received.
- 4.7. Planning is now underway to confirm a process for the scrutiny of deaths by the ME in the community.

5. Child death overview process

- 5.1. The statutory requirement to establish a panel that would review every child death in their local area has been in place since 2006 (section 14 of the Children Act 2004). These regulations were further developed in Working Together to Safeguard Children (2018).
- 5.2. The specific functions as laid down in the statutory guidance require the panel to review the available information of deaths of all children up to the age of 18 years. This includes the deaths of infants less than 28 days, including those born before viability, but not those who are stillborn or are terminated pregnancies within the law.
- 5.3. The Oxfordshire child death overview process (CDOP) is committed to the process of systematically reviewing all children's deaths, ensuring the child death review process is grounded in respect for the rights of children and their families and focuses, where possible, on preventing future child deaths.
- 5.4. The administration of the Oxfordshire CDOP is hosted by Oxfordshire Integrated Care Board (ICB) and is chaired by the Director of Quality and Lead Nurse from the ICB. The Designated Doctor for Child Death is a Consultant Paediatrician at OUH and is commissioned by the ICB to undertake this role.
- 5.5. Child mortality is discussed monthly at the mortality review group meeting.
- 5.6. An annual report for child mortality in 2021/2022 has been completed and presented to MRG and the results of this were included in the quarter 1 learning from deaths report.
- 5.7. New legislation has dictated that the Medical Examiner will now engage fully with all child deaths. This is a welcome augmentation of the Trust's responsibility to the bereaved family. Understanding the perspective of families who have lost a child will require close collaboration with experienced bedside clinicians and the team plan to outline an SOP going forward.
- 5.8. The Medical Examiner will work closely with the clinical teams to improve the sharing of information with families and professionals and address the urgent

need for better triangulation of all baby and child clinical records through the EPR system.

6. Learning and actions from mortality reviews during Quarter 2 of 2022/23

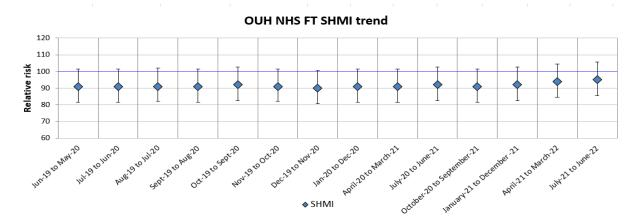
- 6.1. The key learning points to emerge from mortality reviews undertaken during Quarter 2 were:
 - 6.1.1. Good communication to families when a patient is at the end of life remains vital.
 - 6.1.2. The need for accurate EPR notes the importance of not just 'cutting and pasting' and ensuring that the correct senior clinician's name is entered at the top of ward round record. This was raised at the Clinical Improvement Committee (CIC) in October and work is now underway with the EPR team. This issue will also be raised at the next Clinical Governance Committee (CGC) meeting. A safety message relating to this was circulated 18/10/2022 (number 194).
 - 6.1.3. The importance of completing cognitive screens. Compliance is often monitored via Divisional and Directorate governance meetings.
 - 6.1.4. Highlighting that child death reporting systems applies to all children from birth to 18 years of age including any adolescent on an adult ward (AICU, Neuro ICU, Maternity).
 - 6.1.5. The benefits of the trust's Chaplaincy service were highlighted. This will now be embedded into the child death process.
- 6.2. In SUWON there is a second SIRI associated with a death post procedure with a failure to use an interpreter for informed consent. The Division are reviewing previous methods for sharing and disseminating learning to prevent further incidents. This SIRI will be presented to MRG upon completion.
- 6.3. The Lead Medical Examiner is meeting with external stakeholders ahead of the community roll out in 2023. Scrutiny of hospice deaths is established. Meetings with the local ICS and two neighbouring ME Offices are underway to allow introduction of the ME service to the Community. There is capacity among the MEs to start this with further recruitment of MEs and MEOs already under way.
- 6.4. Medical Examiner scrutiny of child deaths is also planned to roll out in quarter 3 2022/2023.

- 7. Patient safety incidents with an impact of death and subsequent SIRI investigations declared during Quarter 2
 - 7.1 Two incidents with an impact of death were declared as a Trust Level Serious Incident Requiring Investigation (SIRI) during Quarter 2 2022/23.
 - 7.2 These concerned:
 - 7.2.1 A neonatal death occurred post-emergency caesarean section.
 - 7.2.2 A woman in her 4th pregnancy had gestational diabetes and an induction was planned for no later than 40 weeks and 6 days gestation. She attended the maternity assessment unit at 39 weeks and 4 days contracting and having some bleeding (PV). A fetal heartbeat could not be auscultated, and an ultrasound scan confirmed an intrauterine death.
 - 7.3 Any SIRI with an impact of death must be presented to MRG upon closure.
 - 7.4 These investigations are currently in progress and any relevant learning will be included in section 6 of future learning from deaths reports.

8. Summary Hospital-level Mortality Indicator (SHMI) and Hospital Standardised Mortality Ratio (HSMR)

- 8.1. There have been no mortality outliers reported for OUH from the CQC or NHS Digital during Quarter 2.
- 8.2. The SHMI for the data period July 2021 to June 2022 is 0.95. This is banded 'as expected' based on NHS Digital's 95% control limits, adjusted for overdispersion (0.89 – 1.12).

Chart 1: SHMI trend (Presented with a baseline of 100 to enable comparison to the HSMR)



- 8.3. This chart shows the SHMI trend at various reporting points over between June 2019 and June 2022. The SHMI figure has consistently been between 0.9 and 0.95 which is within the 'as expected' band. As expected, means that the OUH is not an outlier.
- 8.4. The Trust's HSMR is 98.3 for June 2021 to May 2022. The value is rated 'as expected' (95% CL 94.1 102.6). Chart 2 depicts the HSMR trend. This chart demonstrates the trust has been classified 'as expected' or 'lower than expected' between August 2019 and May 2022. This again demonstrates the trust is not an outlier. The recent rising HSMR is under investigation and a meeting with Dr Foster has been held. Telstra who manage the Dr Foster system have recommended removing both Katherine House and Sobell House Hospices from the HSMR and this has been actioned with the trust seeing a reduced HSMR as a result.
- 8.5. NHS Digital and Telstra have recommended the Trust level SHMI and HSMR data excludes both Katherine House Hospice and Sobell House Hospice due to issues with data adjustment. This has been approved and will be reflected in future learning from death reports for OUHFT.

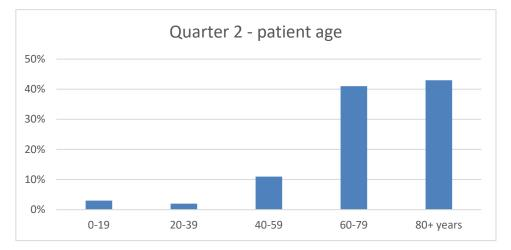


Chart 2: HSMR trend, SPC & Shelford comparison

9. Analysis of mortality during Quarter 2:

9.1.37% of deaths occurred in patients aged 60 to 79 years and 48% in patients over 80 years of age (Chart 3). These statistics are in line with previous quarters.

Chart 3: Mortality – patient age



9.2. The highest number of deaths were admitted to the Acute Medicine and Rehabilitation (AMR) Directorate under the MRC Division (Chart 4). For comparison, section 11.3 includes information relating to total discharges vs mortality by Division.

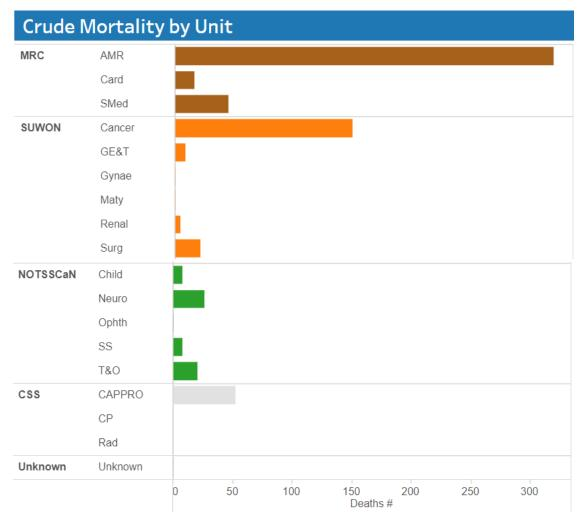


Chart 4: Deaths by Directorate

9.3. Ethnicity data can be seen below in table 2.

Table 2: % Death by ethnic background:

Ethnicity	Total
White British	41%
Not Stated	6%
Not Known	45%
Any Other White Background	1%
Any Other mixed background	1%
White Irish	1%
Any Other Asian Background	1%
White and Black Caribbean	1%
Pakistani	1%
Indian	1%
Caribbean	1%

- 9.4. NHS Digital reference the same spell level information which was used to calculate the SHMI to report the percentage rates of deaths under each social deprivation quintile.
- 9.5. Deprivation quintiles are calculated using the Index of Multiple Deprivation (IMD) Overall Rank field in the Hospital Episodes Statistics (HES) dataset which is based on a weighted combination of factors such as income; employment; health deprivation and disability; education, skills, and training; barriers to housing and services; crime and living environment.
- 9.6. Chart 5 displays the percentage breakdown of spells and deaths by deprivation quintile. There is a marginally higher percentage of deaths in quintile 4 relative to the percentage of spells attributed to those quintiles.

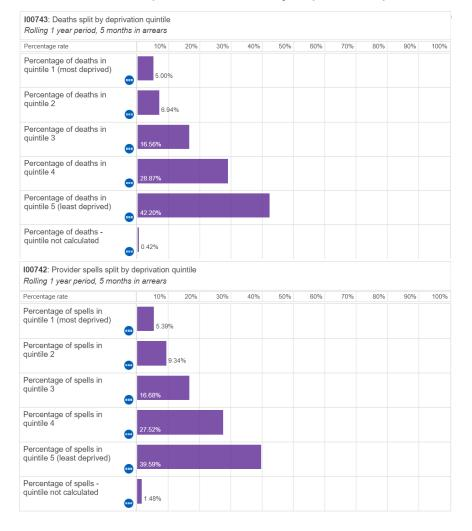
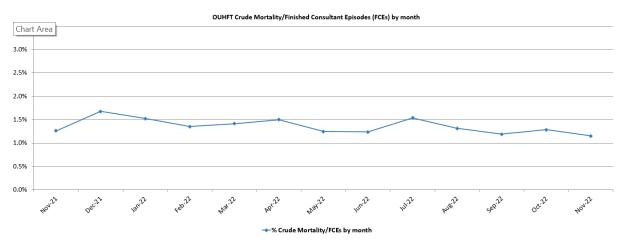


Chart 5: % SHMI spells and deaths by deprivation quintile

10. Crude Mortality

- 10.1. Crude mortality gives a contemporaneous, but not risk-adjusted, view of mortality across OUH.
- 10.2. There was a sharp increase in the mortality rate in April 2020 due to the increased number of deaths and decrease in activity related to the COVID-19 pandemic. There was a rise in the mortality rate in January 2021 resulting from the increase in the number of deaths related to the further wave of the COVID-19 pandemic. Chart 6 depicts the crude mortality rate by Finished Consultant Episodes (FCEs).

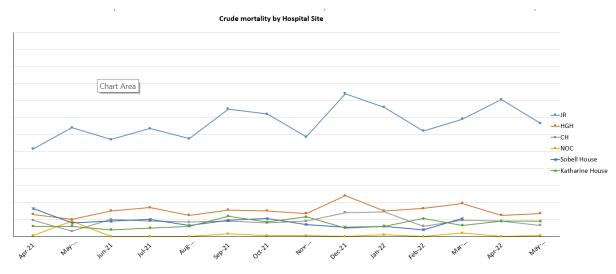
Chart 6: Crude mortality rate by Finished Consultant Episodes (FCEs)



10.3. During Quarter 2 of 2022/23:

- 10.3.1. Neurosciences, Orthopaedics, Trauma, Specialist Surgery, Children's, and Neonatology Division reported that 64 patients died from a total of 15,575 discharges.
- 10.3.2. Medical Rehabilitation and Cardiac Division reported that 380 patients died from a total of 15,874 discharges.
- 10.3.3. Surgery, Women's, and Oncology Division reported that 185 patients died from a total of 18,512 discharges.
- 10.3.4. Clinical Support Services Division reported 53 deaths in the Critical Care Units from a total of 694 discharges.
- 10.3.5. These figures are in line with previous reporting quarters.
- 10.3.6. Chart 7 depicts the crude mortality by hospital site. Most deaths occur at the John Radcliffe Hospital which has the highest activity.

Chart 7: Crude mortality by Site



11. Corporate Risk Register and related Mortality risks

- 11.1. Relevant mortality risks from the Corporate Risk Register can be seen below:
 - 11.1.1. Failure to care for patients correctly across providers at the right place at the right time.
 - 11.1.2. Trust-wide loss of IT infrastructure and systems (e.g., from Cyber-attack, loss of services etc).
 - 11.1.3. Failing to respond to the results of diagnostic tests.
 - 11.1.4. Patients harmed because of difficulty finding information across two different systems (Paper and digital).
 - 11.1.5. Potential harm to patients, staff, and the public from nosocomial COVID-19 exposure.
 - 11.1.6. Lack of capacity to meet the demand for patients waiting 52 weeks or longer.
 - 11.1.7. Ability to achieve the 85% of patients treated within 62 days of cancer diagnose across all tumour sites.

12. Mortality Review Governance

- 12.1. A quarterly summary of Directorate and Divisional mortality reports from their respective mortality and morbidity reviews are presented to the monthly Mortality Review Group (MRG) Chaired by the Director of Safety and Effectiveness.
- 12.2. Monthly MRG summary reports are then presented to the Clinical Improvement Committee (CIC) which is Co-Chaired by the Director of Clinical Improvement and a Divisional Nurse.
- 12.3. CIC reports to Clinical Governance Committee (CGC), Chaired by the Chief Medical Officer or the Chief Nursing Officer.
- 12.4. CGC reports via Trust Management Executive to the Integrated Assurance Committee (subcommittee of the Trust Board).

13. Recommendations

13.1. The Public Trust Board is asked to receive this paper for information and discuss the learning identified in mortality reviews.

Appendix 1 - Key differences between the SHMI and HSMR

The Trust references two mortality indicators: the SHMI, which is produced by NHS Digital, and the HSMR produced by Dr Foster Intelligence.

Both are standardised mortality indicators, expressed as a ratio of the observed number of deaths compared to the expected number of deaths adjusted for the characteristics of patients treated at a Trust.

While both mortality indicators use slightly different methodology to arrive at the indicator value; both aim to provide a risk adjusted comparison to a national benchmark (1 for SHMI or 100 for HSMR) to ascertain whether a trust's mortality is 'as expected', 'lower than expected' or 'higher than expected'.

Indicator		
	Summary Hospital-level Mortality Indicator (SHMI)	Hospital Standardised Mortality Ratio (HSMR)
Published by	NHS Digital	Dr Foster Intelligence
Publication frequency	Monthly	Monthly
Data period to calculate	Rolling 12-month period for	Provider-selected period, up to
indicator value	each release, approximately five months in arrears.	three months in arrears
Coverage	Deaths occurring in hospital or within 30 days of discharge. All diagnosis groups excluding stillbirths. Day cases and regular attenders are excluded.	In-hospital deaths for 56 selected diagnosis groups that accounts for 80% of in-hospital mortality. Regular attenders are excluded.
Assignment of deaths	Deaths that happen post transfer count against the transfer hospital (acute non- specialist trusts only).	Includes deaths that occur post transfer to another hospital (superspell effect).
Palliative Care	Not adjusted for in the model.	Adjusted for in the model.
Casemix adjustment	8 factors: diagnosis, age, sex, method of admission, Charlson comorbidity score, month of admission, year, birth weight (for individuals aged <1 year in perinatal diagnosis group).	12 factors: admission type, age, year of discharge, deprivation, diagnosis subgroup, sex, Charlson comorbidity score, emergency admissions in last comorbidity score, emergency admissions in last 12 months, palliative care, month of admission, source of admission, interaction between age on admission group and comorbidity admission group.

Table 5: Key differences between the SHMI and HSMR